FRASER ACADEMY Charter School No. 4113 Minneapolis, Minnesota

AUDITED FINANCIAL STATEMENTS

For the Year Ended June 30, 2013

TABLE OF CONTENTS

BOARD OF DIRECTORS AND ADMINISTRATION	1
INDEPENDENT AUDITOR'S REPORT	2
MANAGEMENT'S DISCUSSION AND ANALYSIS	5
BASIC FINANCIAL STATEMENTS	
Government-Wide Financial Statements:	
Statement of Net Position	
Statement of Activities	19
Fund Financial Statements:	
Balance Sheet – Governmental Funds	20
Reconciliation of the Balance Sheet to the Statement of Net Position –	
Governmental Funds	21
Statement of Revenues, Expenditures and Changes in Fund Balances –	
Governmental Funds	22
Reconciliation of the Statement of Revenues, Expenditures and Changes in Fund	
Balances to the Statement of Activities – Governmental Funds	23
Statement of Revenues, Expenditures and Changes in Fund Balance –	
Budget and Actual – General Fund	24
Statement of Revenues, Expenditures and Changes in Fund Balance –	
Budget and Actual – Food Service Fund	25
Notes to the Financial Statements	27
SUPPLEMENTARY INFORMATION	
Uniform Financial Accounting and Reporting Standards Compliance Table	42
REPORT ON INTERNAL CONTROL OVER FINANCIAL REPORTING AND	
ON COMPLIANCE AND OTHER MATTERS BASED ON AN AUDIT OF	
FINANCIAL STATEMENTS PERFORMED IN ACCORDANCE WITH	40
GOVERNMENT AUDITING STANDARDS	43
REPORT ON LEGAL COMPLIANCE	45

BOARD OF DIRECTORS AND ADMINISTRATION For the Year Ended June 30, 2013

Board of Directors	Position
Katy Hill	Chair
Kirk Wahlstrom	Vice Chairperson
Janelle Erickson	Treasurer
Kim Michlin	Co-Secretary
John Maloney	Co-Secretary
Donna Piazza	Member
Shannon Dean	Member
Linda Silrum	Member (Nonvoting)
Administration	
Linda Silrum	Director of Academy



Expert advice. When you need it. SM

INDEPENDENT AUDITOR'S REPORT

To the Board of Directors Fraser Academy Minneapolis, Minnesota

Report on the Financial Statements

We have audited the accompanying financial statements of the governmental activities and each major fund of Fraser Academy, Minneapolis, Minnesota, as of and for the year ended June 30, 2013, which collectively comprise the Academy's basic financial statements as listed in the Table of Contents.

Management's Responsibility for the Financial Statements

Management is responsible for the preparation and fair presentation of these financial statements in accordance with accounting principles generally accepted in the United States of America; this includes the design, implementation and maintenance of internal control relevant to the preparation and fair presentation of financial statements that are free from material misstatement, whether due to fraud or error

Auditor's Responsibility

Our responsibility is to express opinions on these financial statements based on our audit. We conducted our audit in accordance with auditing standards generally accepted in the United States of America and the standards applicable to financial audits contained in *Government Auditing Standards*, issued by the Comptroller General of the United States. Those Standards require that we plan and perform the audit to obtain reasonable assurance about whether the financial statements are free from material misstatement.

An audit involves performing procedures to obtain audit evidence about the amounts and disclosures in the financial statements. The procedures selected depend on the auditor's judgment, including the assessment of the risks of material misstatement of the financial statements, whether due to fraud or error. In making those risk assessments, the auditor considers internal control relevant to the Academy's preparation and fair presentation of the financial statements in order to design audit procedures that are appropriate in the circumstances, but not for the purpose of expressing an opinion on the effectiveness of the Academy's internal control. Accordingly, we express no such opinion. An audit also includes evaluating the appropriateness of accounting policies used and the reasonableness of significant accounting estimates made by management, as well as evaluating the overall presentation of the financial statements.

We believe that the audit evidence we have obtained is sufficient and appropriate to provide a basis for our audit opinions.



Opinions

In our opinion, the financial statements referred to above present fairly, in all material respects, the respective financial position of the governmental activities and each major fund of Fraser Academy, Minnesota, as of June 30, 2013, and the respective changes in financial position thereof, and the respective budgetary comparison for the General and Food Service Funds for the year then ended in accordance with accounting principles generally accepted in the United States of America.

Implementation of GASB 63

As discussed in Note 10 to the financial statements, the District has adopted the provisions of the Governmental Accounting Standards Board (GASB) Statement No. 63, *Financial Reporting of Deferred Outflows of Resources, Deferred Inflows of Resources and Net Position*. Our opinion is not modified with respect to this matter.

Other Matters

Required Supplementary Information

Accounting principles generally accepted in the United States of America require that the Management's Discussion and Analysis, which follows this report letter, be presented to supplement the basic financial statements. Such information, although not a part of the basic financial statements, is required by Governmental Accounting Standards Board, who considers it to be an essential part of financial reporting for placing the basic financial statements in an appropriate operational, economic or historical context. We have applied certain limited procedures to the required supplementary information in accordance with auditing standards generally accepted in the United States of America, which consisted of inquiries of management about the methods of preparing the information and comparing the information for consistency with management's responses to our inquiries, the basic financial statements and other knowledge we obtained during our audit of the basic financial statements. We do not express an opinion or provide any assurance on the information because the limited procedures do not provide us with sufficient evidence to express an opinion or provide any assurance.

Other Information

Our audit was conducted for the purpose of forming opinions on the financial statements that collectively comprise the Academy's basic financial statements. The accompanying supplementary information identified in the Table of Contents is presented for purposes of additional analysis and is not a required part of the financial statements.

The accompanying supplementary information identified in the Table of Contents is the responsibility of management and was derived from and relates directly to, the underlying accounting and other records used to prepare the basic financial statements. Such information has been subjected to the auditing procedures applied in the audit of the basic financial statements and certain additional procedures, including comparing and reconciling such information directly to the underlying accounting and other records used to prepare the basic financial statements or to the basic financial statements themselves, and other procedures in accordance with auditing standards generally accepted in the United States of America. In our opinion, the information is fairly stated, in all material respects in relation to the financial statements as a whole.



Other Reporting Required by Government Auditing Standards

In accordance with *Government Auditing Standards*, we have also issued our report dated November 21, 2013, on our consideration of the Academy's internal control over financial reporting and our tests of its compliance with certain provisions of laws, regulations, contracts and grant agreements and other matters. The purpose of that report is to describe the scope of our testing of internal control over financial reporting and compliance and the results of that testing, and not to provide an opinion on the internal control over financial reporting or on compliance. That report is an integral part of an audit performed in accordance with *Government Auditing Standards* in considering the Academy's internal control over financial reporting and compliance.

KERN, DEWENTER, VIERE, LTD.

Kern DeWester View Ltd

Bloomington, Minnesota

November 21, 2013

MANAGEMENT'S DISCUSSION AND ANALYSIS June 30, 2013

This section of Fraser Academy's (the "Academy") annual financial report presents the discussion and analysis of the Academy's financial performance during the fiscal year that ended on June 30, 2013. Please read it in conjunction with the Academy's financial statements, which immediately follows this section. The Management's Discussion and Analysis (MD&A) is a required element of Required Supplementary Information specified in the GASB Statement No. 34 – Basic Financial Statements – and Management's Discussion and Analysis – for State and Local Governments issued in June 1999. Certain comparative information between the current year (2012-2013) and the prior year (2011-2012) is required to be presented in the MD&A.

FINANCIAL HIGHLIGHTS

Key financial highlights for the 2012-2013 fiscal years include the following:

- Total net position at June 30, 2013 was \$ 375,370.
- Overall General Fund revenues were \$ 3,199,277 as compared to \$ 3,105,522 of expenditures.

OVERVIEW OF THE FINANCIAL STATEMENTS

The financial section of the annual report consists of four parts – Independent Auditor's Report, required supplementary information, which includes the MD&A (this section), the basic financial statements and supplementary information. The basic financial statements include two kinds of statements that present different views of the Academy:

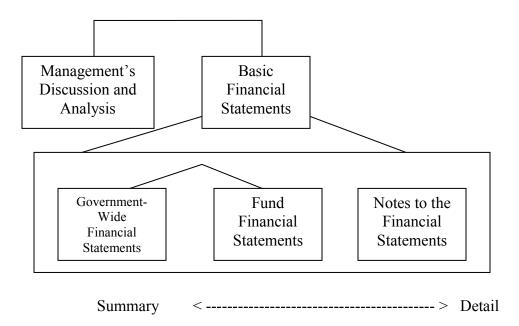
- The first two statements are government-wide financial statements that provide both short-term and long-term information about the Academy's overall financial status.
- The remaining statements are fund financial statements that focus on individual parts of the Academy, reporting the Academy's operations in more detail than the government-wide statements.

The governmental fund statements tell how basic services such as regular and special education were financed in the short-term as well as what remains for future spending.

MANAGEMENT'S DISCUSSION AND ANALYSIS June 30, 2013

OVERVIEW OF THE FINANCIAL STATEMENTS

The financial statements also include notes that explain some of the information in the statements and provide more detailed data. The statements are followed by a section of supplementary information that further explains and supports the financial statements. The diagram below shows how the various parts of this annual report are arranged and related to one another.



MANAGEMENT'S DISCUSSION AND ANALYSIS June 30, 2013

OVERVIEW OF THE FINANCIAL STATEMENTS

The major features of the Academy's financial statements includes the portion of the Academy's activities they cover and the types of information they contain. The remainder of this overview section of the MD&A highlights the structure and contents of each of the statements.

	Fund Fina	ncial Statements	
	Government-Wide Statements	Governmental Funds	Fiduciary Funds
Scope	Entire school (except fiduciary funds)	The activities of the Academy that are not proprietary or fiduciary, such as special education and building maintenance.	Instances in which the Academy administers resources on behalf of someone else, such as scholarship programs and student activities monies.
Required Financial Statements	Statement of NetPositionStatement ofActivities	Balance SheetStatement ofRevenues, Expendituresand Changes in FundBalances	 Statement of fiduciary Net Position Statement of Changes in Fiduciary Net Position
Accounting Basis and Measurement Focus	Accrual accounting and economic resources focus.	Modified accrual accounting and current financial focus.	Accrual accounting and economic resources focus.
Type of Assets/Liability Information	All assets and liabilities, both financial and capital, short-term and longterm.	Generally assets expected to be used up and liabilities that come due during the year or soon thereafter; no capital assets or long-term liabilities included.	All assets and liabilities, both short-term and long- term; funds do not currently contain capital assets, although they can.
Type of Inflow/Outflow Information	All revenues and expenses during year, regardless of when cash is received or paid.	Revenues for which cash is received during or soon after the end of the year; expenditures when goods or services have been received and the related liability is due and payable.	All additions and deductions during the year, regardless of when cash is received or paid.

MANAGEMENT'S DISCUSSION AND ANALYSIS June 30, 2013

OVERVIEW OF THE FINANCIAL STATEMENTS

Government-Wide Statements

The government-wide statements report information about the Academy as a whole using accounting methods similar to those used by private-sector companies. The Statement of Net Position includes all of the Academy's assets and liabilities. All of the current year's revenues and expenses are accounted for in the Statement of Activities regardless of when cash is received or paid.

The two government-wide statements report the Academy's net position and how they have changed. Net position, the difference between the Academy's assets and liabilities, is one way to measure the Academy's financial health or position.

- Over time, increases or decreases in the Academy's net position are an indicator of whether its financial position is improving or deteriorating, respectively.
- To assess the overall health of the Academy you need to consider additional nonfinancial factors such as changes in the Academy's credit worthiness and the condition of Academy's buildings and other facilities.

In the government-wide financial statements, the Academy's activities are shown in one category:

• Governmental Activities – All of the Academy's basic services will be included here, such as regular and special education, transportation and administration. State and federal aids, federal grants, and donations financed these activities.

FUND FINANCIAL STATEMENTS

The fund financial statements provide more detailed information about the Academy's funds, focusing on its most significant or "major" funds, not the Academy as a whole. Funds are accounting devices the Academy uses to keep track of specific sources of funding and spending on particular programs. The Academy has one kind of fund:

• Governmental Funds – All of the Academy's basic services are included in governmental funds, which generally focus on (1) how cash and other financial assets that can readily be converted to cash flow in and out and (2) the balances left at year-end that are available for spending. Consequently, the governmental funds statements provide a detailed short-term view that helps to determine whether there are more or fewer financial resources that can be spent in the near future to finance the Academy's programs. Because this information does not encompass the additional long-term focus of the government-wide statements, we provide additional reconciliations to explain the relationship (or differences) between them.

MANAGEMENT'S DISCUSSION AND ANALYSIS June 30, 2013

FINANCIAL ANALYSIS OF THE ACADEMY AS A WHOLE

Net Position

The Academy's combined net position was \$ 375,370 on June 30, 2013. (See Table A-1.)

Table A-1 Net Position

	Government	Percent	
	2013	2012	Change
ASSETS:			
Current and Other Assets	\$ 516,445	\$ 573,054	-10%
Capital Assets	34,086	32,979	3%
Total Assets	\$ 550,531	\$ 606,033	-9%
LIABILITIES:			
Current Liabilities	\$ 157,138	\$ 315,432	-50%
Non-Current Liabilities - Compensated Absences Payable	18,023	16,509	5%
Total Liablities	175,161	331,941	-47%
NET POSITION:			
Net Investment in Capital Assets	34,086	23,331	46%
Unassigned	341,284	250,761	36%
Total Net Position	375,370	274,092	37%
Total Liablities and Net Position	\$ 550,531	\$ 606,033	-9%

MANAGEMENT'S DISCUSSION AND ANALYSIS June 30, 2013

FINANCIAL ANALYSIS OF THE ACADEMY AS A WHOLE

Changes in Net Position

The Academy's total revenues were \$3,199,847 for the period ended June 30, 2013. (See Figure A-2.)

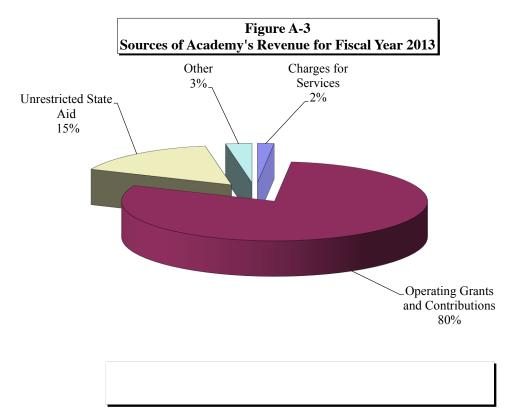
Table A-2 Change in Net Position

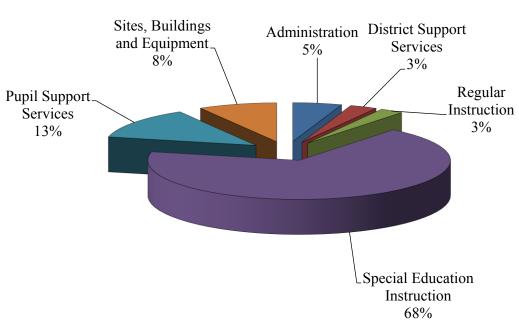
		Governmental Activities for the Fiscal Year Ended June 30,		
	2013	2013 2012		
REVENUES:				
Program Revenues:				
Charges for Services	\$ 56,148	\$ 74,576	-25%	
Operating Grants and Contributions	2,550,941	2,287,436	12%	
General Revenues:				
Unrestricted State Aid	503,953	442,499	14%	
Other	88,805	13,366	564%	
Total Revenues	3,199,847	2,817,877	14%	
EXPENSES: Administration District Support Services Regular Instruction Special Education Instruction Instructional Support Services Pupil Support Services Sites, Buildings and Equipment Fiscal and Other Fixed Cost Programs Food Service Interest and Fiscal Charges on Long-Term Debt Total Expenses	161,864 89,935 77,934 2,092,966 297 403,829 259,666 10,438 1,640	139,976 121,699 83,128 1,797,518 1,137 406,659 239,897 8,362 1,289	16% -26% -6% 16% -74% -1% 8% 25% 27% 0% 11%	
Increase in Net Position	101,278	18,212	456%	
Beginning Net Position	274,092	255,880	7%	
Ending Net Position	\$ 375,370	\$ 274,092	37%	

The total cost of all programs and services was \$3,098,569. Total revenues exceeded expenses by \$101,278.

MANAGEMENT'S DISCUSSION AND ANALYSIS June 30, 2013

FINANCIAL ANALYSIS OF THE ACADEMY AS A WHOLE





MANAGEMENT'S DISCUSSION AND ANALYSIS June 30, 2013

FINANCIAL ANALYSIS OF THE ACADEMY AS A WHOLE

Table A-3
Program Expenses and Net Cost of Services

	Total Cost of Services		Percentage	Percentage Net Cost of Services		
	2013	2012	Change	2013	2012	Change
A descriptions	¢ 1/1 0/4	f 120.07 <i>(</i>	1.60/	¢ 105.716	¢ (5.400	(20/
Administration	\$ 161,864	\$ 139,976	16%	\$ 105,716	\$ 65,400	62%
District Support Services	89,935	121,699	-26%	89,935	121,699	-26%
Regular Instruction	77,934	83,128	-6%	77,934	82,128	-5%
Special Education Instruction	2,092,966	1,797,518	16%	(358,813)	(398,269)	-10%
Instructional Support Services	297	1,137	-74%	297	1,137	-74%
Pupil Support Services	403,829	406,659	-1%	403,829	406,659	-1%
Sites, Buildings and Equipment	259,666	239,897	8%	161,074	144,617	11%
Fiscal and Other Fixed Cost Programs	10,438	8,362	25%	10,438	8,362	25%
Food Service	1,640	1,289	27%	1,070	844	27%
Interest and Fiscal Charges on Long-Term Debt			N/A			N/A
Total	\$ 3,098,569	\$ 2,799,665	11%	\$ 491,480	\$ 432,577	14%

The following chart presents these enrollment numbers as Average Daily Membership (ADM) for state funding purposes.

	2013
Kindergarten Handicapped	7.61
Kindergarten	5.17
Elementary	65.02
Total Students for Aid	77.80

FINANCIAL ANALYSIS OF THE ACADEMY'S FUNDS

The financial performance of the Academy as a whole is reflected in its governmental funds as well. As the Academy completed the year, its governmental funds reported a combined fund balance of \$ 367,031.

Revenues for the Academy's governmental funds were \$ 3,199,847 while total expenditures were \$ 3,107,162.

MANAGEMENT'S DISCUSSION AND ANALYSIS June 30, 2013

GENERAL FUND

The General Fund includes the primary operations of the Academy in providing educational services to students from kindergarten through grade 5 including pupil transportation activities and capital outlay projects.

In fiscal year 2013, the Academy generated state revenue along with tuition billing from other Minnesota districts, 94% of total revenue, through its education program. Federal grants and other local revenue made up most of the remaining 6%. Table A-5 presents a summary of General Fund revenues.

Table A-5 General Fund Revenues

	Change			
	Jur	ne 30,	Increase	
	2013 2012		(Decrease)	Percent
Other Local and County Revenue	\$ 144,953	\$ 87,942	\$ 57,011	65%
State Sources	3,006,885	2,674,895	331,990	12%
Federal Sources	47,439	54,595	(7,156)	-13%
Total General Fund Revenue	\$ 3,199,277	\$ 2,817,432	\$ 381,845	14%

Of the total expenditures, about 51% were personnel salaries and benefits. Another 46% of total expenditures were purchased services to continue developing the educational program, provide facility and administrative services and direct services to students. Table A-6 presents a summary of General Fund expenditures.

Table A-6 General Fund Expenditures

	Fiscal Ye	ear Ended	Amount of	Percent
	June	e 30,	Increase	Increase
	2013	2012	(Decrease)	(Decrease)
Salaries	\$ 1,261,979	\$ 1,126,995	\$ 134,984	12%
Employee Benefits	341,781	308,660	33,121	11%
Purchased Services	1,425,326	1,293,482	131,844	10%
Supplies and Materials	25,060	22,239	2,821	13%
Capital Expenditures	34,223	34,967	(744)	-2%
Other Expenditures	17,153	24,396	(7,243)	-30%
Total Expenditures	\$ 3,105,522	\$ 2,810,739	\$ 294,783	10%

In the 2012-2013 fiscal year, General Fund revenue exceeded expenditures and transfers out by \$ 92,685 increasing the fund balance to \$ 367,031.

MANAGEMENT'S DISCUSSION AND ANALYSIS June 30, 2013

GENERAL FUND BUDGETARY HIGHLIGHTS

Following approval of the budget, the Academy can revise the annual operating budget in mid-year. These budget amendments fall into two categories:

- Implementing budgets for specially funded projects, which include both federal and state grants and reinstating unexpended funds being carried over from the prior fiscal year.
- Legislation passes subsequent to budget adoption, changes necessitated by employment agreements and increases in appropriations for significant unbudgeted costs.

Actual revenues exceeded budgeted revenues by \$ 12,630. Actual expenditures were less than budgeted expenditures by \$ 29,638.

CAPITAL ASSETS

By the end of 2013, the Academy had invested \$ 117,793 in capital assets, including computers and furniture. (See Table A-7.) (More detailed information about capital assets can be found in Note 4 in the financial statements.) Total depreciation expense for the year was \$ 14,246.

Table A-7 Capital Assets

	2013	2012	Percentage Change
Machinery and Equipment Less Accumulated Depreciation	\$ 117,793 (83,707)	\$ 128,024 (95,045)	-8% -12%
Total	\$ 34,086	\$ 32,979	3%

FACTORS BEARING ON THE ACADEMY'S FUTURE

The Academy is dependent on the State of Minnesota for its revenue authority. In the past, legislated revenue increases have not been sufficient to meet instructional program needs and increased costs due to inflation. There have been recent legislative changes to attempt to correct this in the short-term.

The stability of the state special education program is vital to the Academy's future. Currently, the Academy is largely dependent on sufficient funding of the special education program. If funding were to be decreased in the future the continuation of the Academy may be in jeopardy. The Academy has been persistent when reviewing the allocations to ensure full coverage of the special education costs.

The Academy will strive to meet its commitment to academic excellence and educational opportunity for students within a framework of financial fiduciary responsibility.

MANAGEMENT'S DISCUSSION AND ANALYSIS June 30, 2013

CONTACTING THE ACADEMY'S FINANCIAL MANAGEMENT

This financial report is designed to provide our constituents, state oversight agencies, lenders, customers, legislative leaders and creditors with a general overview of the Academy's finances and to demonstrate the Academy's accountability for the money it receives. If you have questions about this report or need additional financial information, contact the Business Office, Fraser Academy Charter School, 1534 6th Street NE, Minneapolis, Minnesota 55413.

(THIS PAGE LEFT BLANK INTENTIONALLY)

BASIC FINANCIAL STATEMENTS

STATEMENT OF NET POSITION June 30, 2013

		vernmental activities
ASSETS		
Cash	\$	113,137
Accounts Receivable		759
Due from Department of Education		357,103
Due from Federal Government through		
Department of Education		2,477
Prepaid Items		42,969
Capital Assets:		
Equipment		117,793
Less Accumulated Depreciation		(83,707)
Total Assets	\$	550,531
LIABILITIES AND NET POSITION		
Liabilities		
Accounts Payable	\$	102,805
Salaries and Benefits Payable		46,609
Compensated Absences Payable:		
Payable Within One Year		7,724
Payable After One Year		18,023
Total Liabilities		175,161
Net Position		
Net Investment in Capital Assets		34,086
Unrestricted		341,284
Total Net Position		375,370
Total Liabilities and Net Position	_\$	550,531

STATEMENT OF ACTIVITIES For the Year Ended June 30, 2013

			Progran		nues Operating	Re C	(Expense) venues and hanges in et Position
		C	harges for		rants and		vernmental
Functions/Programs	Expenses		Services	Co	ntributions		Activities
Governmental Activities	4.4.04	.		A		Φ.	4040
Administration	\$ 161,864	\$	56,148	\$	-	\$	(105,716)
District Support Services	89,935		-		-		(89,935)
Elementary and Secondary Regular Instruction	77,934		-		-		(77,934)
Special Education Instruction	2,092,966		-		2,451,779		358,813
Instructional Support Services	297		-		-		(297)
Pupil Support Services	403,829		-		-		(403,829)
Sites and Buildings	259,666		-		98,592		(161,074)
Fiscal and Other Fixed Cost Programs	10,438		-		-		(10,438)
Food Service	1,640			-	570	-	(1,070)
Total Governmental Activities	\$ 3,098,569	\$	56,148	\$	2,550,941		(491,480)
	General Reve	nues					
	State Aid-l	Formula	Grants				503,953
	Other Gen	eral Rev	enues				88,805
	Total C	General	Revenues				592,758
	Change in Ne	t Positi	o n				101,278
	Net Position -						274,092
	Net Position -	Ending	3			\$	375,370

The Notes to the Financial Statements are an integral part of this statement.

BALANCE SHEET - GOVERNMENTAL FUNDS June 30, 2013

	,	General	Food	Service	 Total vernmental Funds
ASSETS					
Cash	\$	113,090	\$	47	\$ 113,137
Accounts Receivable		759		-	759
Due from Department of Education		357,103		-	357,103
Due from Federal Government					
through Department of Education		2,419		58	2,477
Prepaid Items		42,969			42,969
Total Assets	\$	516,340	\$	105	\$ 516,445
LIABILITIES AND FUND BALANCES					
Liabilities					
Accounts Payable	\$	102,700	\$	105	\$ 102,805
Salaries and Benefits Payable		46,609		-	46,609
Total Liabilities		149,309		105	 149,414
Fund Balances					
Nonspendable		42,969		-	42,969
Unassigned		324,062		-	324,062
Total Fund Balances		367,031		-	367,031
Total Liabilities and					
Fund Balances	\$	516,340	\$	105	\$ 516,445

RECONCILIATION OF THE BALANCE SHEET TO THE STATEMENT OF NET POSITION - GOVERNMENTAL FUNDS June 30, 2013

Total Fund Balances - Governmental Funds	\$ 367,031
Amounts reported for governmental activities in the Statement of Net Position are different because:	
Capital assets used in governmental activities are not current financial resources	
and, therefore, are not reported as assets in governmental funds.	
Cost of Capital Assets	117,793
Less Accumulated Depreciation	(83,707)
Long-term liabilities are not due and payable in the current period and,	
therefore, are not reported as liabilities in the funds. Long-term liabilities	
at year-end consist of:	(05.747)
Compensated Absences Payable	 (25,747)
Total Net Position - Governmental Activities	\$ 375,370

STATEMENT OF REVENUES, EXPENDITURES AND CHANGES IN FUND BALANCES - GOVERNMENTAL FUNDS For the Year Ended June 30, 2013

	General	Food Service	Total Governmental Funds
REVENUES	General	1 ood betviee	Tunus
Other Local Revenues	\$ 144,953	\$ -	\$ 144,953
Revenue from State Sources	3,006,885	-	3,006,885
Revenue from Federal Sources	47,439	570	48,009
Total Revenues	3,199,277	570	3,199,847
EXPENDITURES			
Current			
Administration	157,134	-	157,134
District Support Services	89,799	-	89,799
Regular Instruction	73,476	-	73,476
Special Education Instruction	2,076,929	-	2,076,929
Instructional Support Services	297	-	297
Pupil Support Services	403,829	-	403,829
Sites and Buildings	259,397	-	259,397
Fiscal and Other Fixed Cost Programs	10,438	-	10,438
Food Service	-	1,640	1,640
Capital Outlay			
District Support Services	136	-	136
Regular Instruction	5,168	-	5,168
Special Education Instruction	15,012	-	15,012
Sites and Buildings	13,907	-	13,907
Total Expenditures	3,105,522	1,640	3,107,162
Excess of Revenues Over			
(Under) Expenditures	93,755	(1,070)	92,685
OTHER FINANCING SOURCES (USES)			
Transfers In	_	1,070	1,070
Transfers Out	(1,070)	-	(1,070)
Total Other Financing Sources (Uses)	(1,070)	1,070	
Net Change in Fund Balances	92,685	-	92,685
FUND BALANCES			
Beginning of Year	274,346		274,346
End of Year	\$ 367,031	\$ -	\$ 367,031

RECONCILIATION OF THE STATEMENT OF REVENUES, EXPENDITURES AND CHANGES IN FUND BALANCES TO THE STATEMENT OF ACTIVITIES - GOVERNMENTAL FUNDS For the Year Ended June 30, 2013

Net Change in Fund Balances - Total Governmental Funds	\$ 92,685
Amounts reported for governmental activities in the Statement of Activities are different because:	
Capital outlay is reported in governmental funds as expenditures. However, in the Statement of Activities, the cost of those assets is allocated over the estimated useful lives as depreciation expense.	
Capital Outlay	15,353
Depreciation Expense	(14,246)
Compensated absences are recognized as paid in the governmental funds but recognized as the expense is incurred in the Statement of Activities.	(2,162)
Principal payments on long-term debt are recognized as expenditures in the governmental funds but have no effect on net position on the Statement of	
Activities.	 9,648
Change in Net Position - Governmental Activities	\$ 101,278

STATEMENT OF REVENUES, EXPENDITURES AND CHANGES IN FUND BALANCE - BUDGET AND ACTUAL - GENERAL FUND For the Year Ended June 30, 2013

	Dudgatad	Amounta	Actual	Variance with
	Budgeted Amounts Original Final		Amounts	Final Budget - Over (Under)
REVENUES	Originar	Tillar	7 Hillounts	over (onder)
Other Local Revenues	\$ 25,000	\$ 145,278	\$ 144,953	\$ (325)
Revenue from State Sources	3,018,405	2,991,552	3,006,885	15,333
Revenue from Federal Sources	59,089	49,817	47,439	(2,378)
Total Revenues	3,102,494	3,186,647	3,199,277	12,630
EXPENDITURES				
Current				
Administration	172,562	160,526	157,134	(3,392)
District Support Services	137,256	96,647	89,799	(6,848)
Regular Instruction	107,066	74,605	73,476	(1,129)
Special Education Instruction	1,953,398	2,093,558	2,076,929	(16,629)
Instructional Support Services	2,425	297	297	-
Pupil Support Services	414,939	403,984	403,829	(155)
Sites and Buildings	263,357	260,050	259,397	(653)
Fiscal and Other Fixed Cost Programs	19,381	10,438	10,438	-
Capital Outlay				
District Support Services	-	-	136	136
Regular Instruction	9,992	8,033	5,168	(2,865)
Special Education Instruction	16,448	13,115	15,012	1,897
Sites and Buildings	4,663	13,907	13,907	
Total Expenditures	3,101,487	3,135,160	3,105,522	(29,638)
Excess of Revenues				
Over Expenditures	1,007	51,487	93,755	42,268
OTHER FINANCING USE				
Transfers Out		(1,487)	(1,070)	417
Net Change in Fund Balance	\$ 1,007	\$ 50,000	92,685	\$ 42,685
FUND BALANCE Projuning of Your			274 246	
Beginning of Year			274,346	
End of Year			\$ 367,031	

STATEMENT OF REVENUES, EXPENDITURES AND CHANGES IN FUND BALANCE - BUDGET AND ACTUAL - FOOD SERVICE FUND For the Year Ended June 30, 2013

	Budgeted Original	Amounts Final	Actual Amounts	Variance with Final Budget - Over (Under)
	Original	1 mai	Timounts	Over (Olider)
REVENUES				
Revenue from Federal Sources	\$ 391	\$ 500	\$ 570	\$ 70
Total Revenues	391	500	570	70
EXPENDITURES				
Current				
Food Service	1,398	1,987	1,640	(347)
Total Expenditures	1,398	1,987	1,640	(347)
Excess of Revenues Over				
(Under) Expenditures	(1,007)	(1,487)	(1,070)	417
OTHER FINANCING SOURCE				
Transfers In		1,487	1,070	(417)
Net Change in Fund Balance	\$ (1,007)	\$ -	-	\$ -
-				
FUND BALANCE Beginning of Year				
End of Year			\$ -	

(THIS PAGE LEFT BLANK INTENTIONALLY)

NOTES TO THE FINANCIAL STATEMENTS June 30, 2013

NOTE 1 – SUMMARY OF SIGNIFICANT ACCOUNTING POLICIES

The Academy is a nonprofit corporation that was formed and began operating on October 3, 2003, in accordance with *Minnesota Statutes* 317A. The Academy is authorized by Fraser and operates under a five year contract commencing on June 1, 2011, and extending through June 30, 2016. The primary objectives of the Academy are to increase learning opportunities for pupils and encourage the use of different and innovative teaching methods. The governing body consists of a Board of Directors composed of up to 11 members elected by votes of the general membership of the Academy to serve a three-year term.

A. Reporting Entity

The financial statements present the Academy and its component units. The Academy includes all funds, organizations, institutions, agencies, departments and offices that are not legally separate from such. Component units are legally separate organizations for which the appointed officials of the Academy are financially accountable and are included within the financial statements of the Academy because of the significance of their operational or financial relationships with the Academy.

The Academy is considered financially accountable for a component unit if it appoints a voting majority of the organization's governing body and it is able to impose its will on the organization by significantly influencing the programs, projects, activities or level of services performed or provided by the organization, or there is a potential for the organization to provide specific financial benefits to or impose specific financial burdens on, the Academy.

As a result of applying the component unit definition criteria above, it has been determined the Academy has no component units.

Aside from its role as authorizer, Fraser has no authority, control, power or administrative responsibilities over the Academy. Therefore, the Academy is not considered a component unit of Fraser.

The Academy does not have any student activity accounts.

B. Basic Financial Statement Information

The government-wide financial statements (i.e., the Statement of Net Position and the Statement of Activities) display information about the reporting government as a whole. These Statements include all the financial activities of the Academy.

The Statement of Activities demonstrates the degree to which the direct expenses of a given function or segment is offset by program revenues. Direct expenses are those that are clearly identifiable with a specific function or segment. Program revenues include charges to customers or applicants who purchase, use or directly benefit from goods, services or privileges provided by a given function or segment and grants and contributions that are restricted to meeting the operational or capital requirements of a particular function or segment. Other items not properly included among program revenues are reported instead as general revenues.

NOTES TO THE FINANCIAL STATEMENTS June 30, 2013

NOTE 1 – SUMMARY OF SIGNIFICANT ACCOUNTING POLICIES

B. Basic Financial Statement Information (Continued)

The Academy applies restricted resources first when an expense is incurred for a purpose for which both restricted and unrestricted Net Position is available. Depreciation expense that can be specifically identified by function is included in the direct expenses of that function.

C. Measurement Focus and Basis of Accounting

The accounting and financial reporting treatment applied is determined by its measurement focus and basis of accounting. The government-wide financial statements are reported using the economic resources measurement focus and the accrual basis of accounting. Revenues are recorded when earned and expenses are recorded when a liability is incurred, regardless of the timing of related cash flows. Governmental fund financial statements are reported using the current financial resources measurement focus and the modified accrual basis of accounting. Under this basis of accounting transactions are recorded in the following manner.

1. Revenue Recognition

Revenue is recognized when it becomes measurable and available. "Measurable" means the amount of the transaction can be determined and "available" means collectible within the current period or soon enough thereafter to be used to pay liabilities of the current period. State revenue is recognized in the year to which it applies according to *Minnesota Statutes* and accounting principles generally accepted in the United States of America. *Minnesota Statutes* include state aid funding formulas for specific years. Federal revenue is recorded in the year in which the related expenditure is made. Other revenue is considered available if collected within 60 days.

2. Recording of Expenditures

Expenditures are generally recorded when a liability is incurred. However, expenditures are recorded as prepaids for approved disbursements or liabilities incurred in advance of the year in which the item is to be used.

Description of Funds

As required by state statute, the Academy operates as a nonprofit corporation under *Minnesota Statutes* 317A. However, state law also requires the Academy comply with Uniform Financial Accounting and Reporting Standards (UFARS) for Minnesota school districts which mandates the use of a governmental fund accounting structure. The operations of each fund are accounted for with a separate set of self balancing accounts that comprise its assets, liabilities, fund equity, revenues and expenditures. Descriptions of the funds included in this report are as follows:

Major Funds:

General Fund – This Fund is the basic operating fund of the Academy and is used to account for all financial resources except those required to be accounted for in another fund.

Food Service Special Revenue Fund – This Fund is used to account for food service revenues and expenditures.

NOTES TO THE FINANCIAL STATEMENTS June 30, 2013

NOTE 1 – SUMMARY OF SIGNIFICANT ACCOUNTING POLICIES

D. Deposits and Investments

Cash and investments include balances from both funds that are combined and invested to the extent available in various securities as authorized by state law. Earnings from the cash are allocated to the General Fund.

Minnesota Statutes require all deposits be protected by federal deposit insurance, corporate surety bonds or collateral. The market value of collateral pledged must equal 110% of the deposits not covered by Federal Deposit Insurance Corporation (FDIC) insurance or corporate surety bonds.

Custodial Credit Risk – Deposits: This is the risk that in the event of a bank failure, the Academy's deposits may not be returned to it. According to the Academy's deposit and investment policy, deposit type securities shall be collateralized as required by *Minnesota Statutes* 118A.03 for any amount exceeding FDIC, SAIF, BIF, FCUA or other federal deposit coverage.

Interest Rate Risk: This is the risk that market values of a security in a portfolio would decrease due to changes in market interest rates. The Academy's investment policy states its investment maturities shall be scheduled to coincide with projected Academy cash flow needs, taking into account large routine or scheduled expenditures as well as anticipated receipt dates of anticipated revenues. Maturities for short-term and long-term investments shall be timed according to anticipated need.

Credit Risk: Credit risk is the risk that an issuer or other counterparty to an investment will not fulfill its obligations. Statutes limit investments in the top two ratings issued by nationally recognized statistical rating organizations. The Academy's investment policy indicates the Academy may invest in those instruments specified in *Minnesota Statutes* 118A.04 and 118A.05.

Concentration of Credit Risk: This is the risk of loss attributed to the magnitude of an investment in a single issuer. According to the Academy's investment policy, the Academy shall diversify its investments to avoid incurring unreasonable risks inherent to over investing in specific instruments, individual financial institutions or maturities.

Custodial Credit Risk – Investments: For an investment, this is the risk that in the event of the failure of the counterparty, the Academy will not be able to recover the value of its investments or collateral securities that are in the possession of an outside party. The Academy's investment policy states all investment securities purchased by the Academy shall be held in third party safekeeping by an institution designated as a custodial agent. The custodial agent may be any Federal Reserve Bank, any bank authorized under the laws of the United States or any state to exercise corporate trust powers, a primary reporting dealer in United States government securities to the Federal Reserve Bank of New York or a securities broker-dealer defined in *Minnesota Statutes* 118A.06. The institution or dealer shall issue a safekeeping receipt to the Academy listing the specific instruments, the name of the issuer, the name in which the security is held, the rate, the maturity, serial number, other distinguishing marks and other pertinent information.

NOTES TO THE FINANCIAL STATEMENTS June 30, 2013

NOTE 1 – SUMMARY OF SIGNIFICANT ACCOUNTING POLICIES

E. Prepaid Items

Certain payments to vendors reflect costs applicable to future accounting periods and are recorded as prepaid items. Prepaid items are recorded as an expenditure at the time of consumption.

F. Capital Assets

Capital assets are recorded in the government-wide financial statements, but are not reported in the fund financial statements.

Capital assets are defined by the Academy as assets with an initial individual cost of more than \$ 500. Such assets are capitalized at historical cost, or estimated historical cost for assets where actual historical cost is not available. Donated assets are recorded as capital assets at their estimated fair market value at the date of donation.

The costs of normal maintenance and repairs that do not add to the value of the assets or materially extend the assets lives are not capitalized.

Capital assets are depreciated using the half-year convention straight-line method over their estimated useful lives. Since surplus assets are sold for an immaterial amount when declared as no longer needed for public school purpose by the Academy, no salvage value is taken into consideration for depreciation purpose. Useful lives vary from three to five years for equipment.

G. Compensated Absences

Certain Academy employees earn paid time off (PTO) based upon the employee's status (exempt, nonexempt and full-time versus school year). The Academy compensates employees for unused vacation upon termination of employment. PTO is recorded as an expenditure when it is used.

H. Risk Management

The Academy is exposed to various risks of loss related to torts: theft of, damage to and destruction of assets; errors and omissions; natural disasters; and injuries to employees for which the Academy carries commercial insurance. Settled claims have not exceeded this commercial coverage in any of the past three years. There were no significant reductions in the Academy's insurance coverage during the year ending June 30, 2013.

I. Tax Status

The School is exempt from federal income taxes under Section 501(c)(3) of the Internal Revenue Code (IRC) as an organization. The School is also exempt from Minnesota franchise or income tax. Therefore, no provision or liability for federal income taxes is included in the financial statements.

NOTES TO THE FINANCIAL STATEMENTS June 30, 2013

NOTE 1 – SUMMARY OF SIGNIFICANT ACCOUNTING POLICIES

J. Fund Equity

1. Classification

In the fund financial statements, the governmental fund reports fund classifications that comprise a hierarchy based primarily on the extent to which the Academy is bound to honor constraints on the specific purpose for which amounts in those funds can be spent. Nonspendable fund balances include amounts that cannot be spent because they are not in spendable form. Amounts that are restricted to specific purposes either by a) constraints placed on the use of resources by creditors, grantors, contributors, or laws or regulations of other governments or b) imposed by law through enabling legislation are classified as restricted fund balances. Amounts that can only be used for specific purposes pursuant to constraints imposed by the Board of Directors (highest level of decision making authority) through resolution are classified as committed fund balances. Amounts that are constrained by the Academy's intent to be used for specific purposes but are neither restricted nor committed are classified as assigned fund balances. Unassigned fund balance represents fund balance that has not been assigned to other funds and that has not been restricted, committed or assigned to a specific purpose in the General Fund.

2. Minimum Fund Balance

At June 30, 2013, the Academy does not have a minimum fund balance goal.

K. Net Position

Net Position represents the difference between assets and liabilities in the government-wide financial statements. Net investment in capital assets consists of capital assets, net of accumulated depreciation, reduced by the outstanding balance of any long-term debt used to build or acquire the capital assets. Net Position is reported as restricted in the government-wide financial statement when there are limitations on their use through external restrictions imposed by creditors, grantors or laws or regulations of other governments.

L. Use of Estimates

The preparation of financial statements in conformity with accounting principles generally accepted in the United States of America requires management to make estimates and assumptions that affect the reported amounts of assets and liabilities and disclosure of contingent assets and liabilities at the date of the financial statements. Estimates also affect the reported amounts of revenue and expenditures/expense during the reporting period. Actual results could differ from those estimates.

M. Subsequent Events

The Academy has evaluated subsequent events through November 21, 2013 the date which the financial statements were available to be issued.

NOTES TO THE FINANCIAL STATEMENTS June 30, 2013

NOTE 2 – STEWARDSHIP, COMPLIANCE AND ACCOUNTABILITY

A. Budgetary Information

The Academy follows these procedures in establishing the budgetary data reflected in the financial statements:

- 1. Prior to July 1, the Executive Director submits to the Academy's Board of Directors, a proposed operating budget for the year commencing the following July 1. The operating budget includes proposed expenditures and the means of financing them.
- 2. The Executive Director is authorized to transfer budgeted amounts between departments within any fund; however, any revisions that alter the total expenditures of any fund must be approved by the Academy's Board of Directors.
- 3. Formal budgetary integration is employed as a management control device during the year for the General and Food Service Funds.
- 4. Budgets for the General and Food Service Funds are adopted on a basis consistent with accounting principles generally accepted in the United States of America.
- 5. Budgets are as originally adopted or as amended by the Academy's Board of Directors. Budgeted expenditure appropriations lapse at year-end.

NOTE 3 – DEPOSITS AND INVESTMENTS

A. Deposits

In accordance with applicable *Minnesota Statutes*, the Academy maintains deposits at depository banks authorized by the Academy's Board of Directors.

Deposits are presented in the Statement of Net Position at June 30, 2013 as follows:

Cash \$ 113,137

NOTES TO THE FINANCIAL STATEMENTS June 30, 2013

NOTE 4 – CAPITAL ASSETS

Capital asset activity for the year ended June 30, 2013 was as follows:

	Beginning Balance	Increases	Decreases	Ending Balance
Governmental Activities:				
Capital Assets being				
Depreciated:				
Equipment	\$ 128,024	\$ 15,353	\$ 25,584	\$ 117,793
Less Accumulated				
Depreciation for:				
Equipment	95,045	14,246	25,584	83,707
Total Capital Assets being				
Depreciated, Net	\$ 32,979	\$ 1,107	\$ -	\$ 34,086
Depreciation expense for the year	ended June 30, 201	3 was charged to	o the following f	unctions:
T				A 40.404

Regular Instruction	\$ 10,121
Special Education Instruction	2,410
Sites, Buildings and Equipment	1,715
Total Depreciation Expense	\$ 14,246

NOTE 5 – INTERFUND ACTIVITY

\$ 1,070 was transferred from the General Fund to the Food Service Fund to cover the operating deficit.

NOTE 6 – SHORT-TERM DEBT

The Academy signed an agreement with Western Bank for a sweep line of credit (LOC). The LOC has a variable interest rate at prime plus 4%. The agreement is secured by the assets of the Academy. The LOC carries a limit of \$ 225,000 and expired on December 31, 2012.

	Beginning			Ending
	Balance	Borrowed	Redeemed	Balance
Short-Term Borrowing:				
Lines of Credit	\$ 64,589	\$ 116,782	\$ 181,371	\$ -

NOTES TO THE FINANCIAL STATEMENTS June 30, 2013

NOTE 7 – LONG-TERM DEBT

A. Changes in Long-Term Liabilities

	Beginning Balance	Additions	Reductions	Ending Balance	Due Within One Year
Long-Term Liabilities: Compensated Absences Payable Capital Leases	\$ 23,585 9,648	\$ 79,777	\$ 77,615 9,648	\$ 25,747	\$ 7,724
Total Long-Term Liabilities	\$ 33,233	\$ 79,777	\$ 87,263	\$ 25,747	\$ 7,724

The General Fund is used to liquidate compensated absences when they are due.

NOTE 8 – DEFINED BENEFIT PENSION PLANS – STATE-WIDE

Substantially all employees of the Academy are required by state law to belong to pension plans administered by the Teachers' Retirement Association (TRA) or Public Employees' Retirement Association (PERA), all of which are administered on a state-wide basis. Disclosures relating to these Plans follow.

Teachers' Retirement Association

A. Plan Description

All teachers employed by the Academy are covered by defined benefit plans administered by the TRA. TRA members belong to either the Coordinated or Basic Plan. Coordinated Plan members are covered by Social Security and Basic Plan members are not. All new members must participate in the Coordinated Plan. These Plans are established and administered in accordance with *Minnesota Statutes* Chapters 354 and 356.

TRA provides retirement benefits as well as disability benefits to members, and benefits to survivors upon death of eligible members. Benefits are established by *Minnesota Statutes* and vest after three years of service credit. The defined retirement benefits are based on a member's highest average salary for any five consecutive years of allowable service, age and a formula multiplier based on years of credit at termination of service.

Two methods are used to compute benefits for TRA's Coordinated and Basic Plan members. Members first employed before July 1, 1989 receive the greater of the Tier I or Tier II as described on the following page.

NOTES TO THE FINANCIAL STATEMENTS June 30, 2013

NOTE 8 – DEFINED BENEFIT PENSION PLANS – STATE-WIDE

Teachers' Retirement Association (Continued)

A. Plan Description (Continued)

Tier I:

Tier I	Step Rate Formula	Percentage
Basic	First 10 years of service	2.2% per year
	All years after	2.7% per year
Coordinated	First 10 years if service years are prior to July 1, 2006	1.2% per year
	First 10 years if service years are July 1, 2006 or after	1.4% per year
	All other years of service if service years are prior to July 1, 2006	1.7% per year
	All other years of service if service years are July 1, 2006 or after	1.9% per year

With these provisions:

- Normal retirement at age 65 with less than 30 years of allowable service and age 62 with 30 or more years of allowable service.
- Three percent per year early retirement reduction factors for all years under normal retirement age.
- Unreduced benefits for early retirement under a Rule-of-90 (age plus allowable service equals 90 or more).

Tier II:

For years of service prior to July 1, 2006, a level formula of 1.7% per year for Coordinated Plan members and 2.7% per year for Basic Plan members applies. For years of service July 1, 2006 and after, a level formula of 1.9% per year for Coordinated Plan members and 2.7% per year for Basic Plan members applies. Actuarially equivalent early retirement reduction factors with augmentation are used for early retirement before the normal age of 65. These reduction factors average approximately 4.0% to 5.4% per year.

NOTES TO THE FINANCIAL STATEMENTS June 30, 2013

NOTE 8 – DEFINED BENEFIT PENSION PLANS – STATE-WIDE

Teachers' Retirement Association (Continued)

A. Plan Description (Continued)

Members first employed after June 30, 1989 receive only the Tier II calculation with a normal retirement age that is their retirement age for full Social Security retirement benefits, but not to exceed age 66.

Six different types of annuities are available to members upon retirement. The No Refund Life Plan is a lifetime annuity that ceases upon the death of the retiree – no survivor annuity is payable. A retiring member may also choose to provide survivor benefits to a designated beneficiary(ies) by selecting one of the five plans which have survivorship features. Vested members may also leave their contributions in the TRA Fund upon termination of service in order to qualify for a deferred annuity at retirement age. Any member terminating service is eligible for a refund of their employee contributions plus interest.

The benefit provisions stated apply to active Plan participants. Vested, terminated employees who are entitled to benefits but not yet receiving them are bound by the provisions in effect at the time they last terminated their public service.

TRA publicly issues a Comprehensive Annual Financial Report (CAFR) presenting financial statements, supplemental information on funding levels, investment performance and further information on benefits provisions. The report may be accessed at the TRA web site www.minnesotatra.org. Alternatively, a copy of the report may be obtained by writing TRA at Teachers Retirement Association, 60 Empire Drive, #400, St. Paul, Minnesota 55103-4000 or by calling (651) 296-2409 or (800) 657-3669.

B. Funding Policy

Minnesota Statutes Chapter 354 sets the rates for the employee and employer contributions. These Statutes are established and amended by the State Legislature. Coordinated and Basic Plan members are required to contribute 6.0% and 9.5%, respectively, of their annual covered salary during 2012 as employee contributions. The TRA employer contribution rates are 6.0% for Coordinated Plan members and 10.0% for Basic Plan members during 2012. Total covered payroll salaries for all TRA members state-wide during the year ended June 30, 2012 was approximately \$ 3.87 billion. TRA covered payroll for all members state-wide for the years ended June 30, 2011 and 2010 were \$ 3.84 billion and \$ 3.79 billion, respectively. The Academy's contributions for the years ended June 30, 2013, 2012 and 2011 were \$ 50,725, \$ 40,820 and \$ 35,843, respectively, equal to the required contributions for each year as set by state statute.

The 2010 State Legislature approved employee and employer contribution rate increases to be phased in over a four year period beginning July 1, 2011. Employee and employer contribution rates will rise 0.5% each year of the four year period. Beginning July 1, 2014, TRA Coordinated Plan employee and employer contribution rates will each be 7.5%.

NOTES TO THE FINANCIAL STATEMENTS June 30, 2013

NOTE 8 – DEFINED BENEFIT PENSION PLANS – STATE-WIDE

Public Employees' Retirement Association

A. Plan Description

All full-time and certain part-time employees (nonteacher) of the Academy are covered by defined benefit plans administered by PERA. PERA administers the General Employees' Retirement Fund (GERF) which is a cost-sharing, multiple-employer retirement plan. This Plan is established and administered in accordance with *Minnesota Statutes* Chapters 353 and 356.

GERF members belong to either the Coordinated or Basic Plan. Coordinated Plan members are covered by Social Security and Basic Plan members are not. All new members must participate in the Coordinated Plan.

PERA provides retirement benefits as well as disability benefits to members, and benefits to survivors upon death of eligible members. Benefits are established by state statute, and vest after three years of credited service. The defined retirement benefits are based on a member's highest average salary for any five successive years of allowable service, age and years of credit at termination of service.

Two methods are used to compute benefits for PERA's Coordinated and Basic Plan members. The retiring member receives the higher of a step-rate benefit accrual formula (Method 1) or a level accrual formula (Method 2). Under Method 1, the annuity accrual rate for a Basic Plan member is 2.2% of average salary for each of the first 10 years of service and 2.7% for each remaining year. The annuity accrual rate for a Coordinated Plan member is 1.2% of average salary for each of the first 10 years and 1.7% for each remaining year. Under Method 2, the annuity accrual rate is 2.7% of the average salary for Basic Plan members and 1.7% for Coordinated Plan members for each year of service. For all GERF members hired prior to July 1, 1989, whose annuity is calculated using Method 1, a full annuity is available when age plus years of service equal 90. Normal retirement age is 65 for Basic and Coordinated Plan members hired prior to July 1, 1989. Normal retirement age is the age for unreduced Social Security benefits capped at 66 for Coordinated Plan members hired on or after July 1, 1989. A reduced retirement annuity is also available to eligible members seeking early retirement.

There are different types of annuities available to members upon retirement. A single-life annuity is a lifetime annuity that ceases upon the death of the retiree – no survivor annuity is payable. There are also various types of joint and survivor annuity options available which will be payable over joint lives. Members may also leave their contributions in the Fund upon termination of public service in order to qualify for a deferred annuity at retirement age. Refunds of contributions are available at any time to members who leave public service, but before retirement benefits begin.

The benefit provisions stated in the previous paragraphs of this section are current provisions and apply to active Plan participants. Vested, terminated employees who are entitled to benefits but are not yet receiving them are bound by the provisions in effect at the time they last terminated their public service.

PERA issues a publicly available financial report that includes financial statements and required supplementary information for GERF. That report may be obtained on the Internet at www.mnpera.org, by writing PERA at 60 Empire Drive, #200, St. Paul, Minnesota 55103-2088 or by calling (651) 296-7460 or (800) 652-9026.

NOTES TO THE FINANCIAL STATEMENTS June 30, 2013

NOTE 8 – DEFINED BENEFIT PENSION PLANS – STATE-WIDE

Public Employees' Retirement Association (Continued)

B. Funding Policy

Minnesota Statutes Chapter 353 sets the rates for employer and employee contributions. These Statutes are established and amended by the State Legislature. The Academy makes annual contributions to the pension plans equal to the amount required by state statutes. GERF Basic Plan members and Coordinated Plan members were required to contribute 9.1% and 6.25%, respectively, of their annual covered salary in 2012. In 2012, the Academy was required to contribute the following percentages of annual covered payroll: 11.78% for Basic Plan members and 7.25% for Coordinated Plan members. The Academy's contributions for the years ended June 30, 2013, 2012 and 2011 were \$ 33,862, \$ 30,936 and \$ 30,318, respectively, equal to the contractually required contributions for each year as set by state statute.

NOTE 9 – COMMITMENTS

A. Lease Commitments and Terms

In May 2010, the Academy signed a lease with NE Lutheran Ministry Center, Minneapolis, Minnesota, commencing July 1, 2010 and expiring on June 30, 2015. Rent on this space was \$ 130,352 for 2013 and paid in 12 equal installments. On July 1 of each of the following years, rent will increase by 2%.

For 2013, the Academy qualified for state charter school lease aid which equaled the lesser of 90% of the approved lease costs or \$ 1,200 per pupil unit served, or \$ 98,592. Greater enrollment is needed to maximize the aid available in support of the amount paid for the lease.

The Academy's ability to make payments under the lease agreement is dependent on its revenues which are, in turn, largely dependent on sufficient enrollment being served at the Academy and sufficient state aids per student being authorized and received from the State of Minnesota. The Academy believes its enrollments and aid entitlements will be sufficient to meet the lease obligations as they become due.

B. Operating Lease Obligations

In May 2013, the Academy entered into an operating lease agreement with Apple[®], Inc. for the acquisition of computers, servers and networking equipment. The operating lease obligation totaled \$60,258, including annual principal and interest payments.

The future operating lease obligations were as follows:

June 30,	
2013	\$ 20,086
2014	20,086
2015	20,086
	\$ 60,258

NOTES TO THE FINANCIAL STATEMENTS June 30, 2013

NOTE 10 - CHANGE IN ACCOUNTING PRINCIPLE

For the year ended June 30, 2013, the District implemented GASB Statement No. 63. This action resulted in the establishment of categories outside of assets and liabilities titled deferred outflows and deferred inflows. The Statement also retitled Net Assets as Net Position.

NOTE 11 – GASB STANDARDS ISSUED BUT NOT YET IMPLEMENTED

GASB Statement No. 65 requires governments to reclassify certain items that were previously reported as assets and liabilities as deferred outflows of resources or deferred inflows of resources.

GASB Statement No. 68 replaces the requirements of Statement No. 27, Accounting for Pensions by State and Local Governmental Employers and Statement No. 50, Pension Disclosures, as they relate to governments that provide pensions through pension plans administered as trusts or similar arrangements that meet certain criteria. Statement No. 68 requires governments providing defined benefit pensions to recognize their long-term obligation for pension benefits as a liability for the first time, and to more comprehensively and comparably measure the annual costs of pension benefits.

(THIS PAGE LEFT BLANK INTENTIONALLY)

SUPPLEMENTARY INFORMATION

UNIFORM FINANCIAL ACCOUNTING AND REPORTING STANDARDS COMPLIANCE TABLE For the Year Ended June 30, 2013

AL CONTROL A WARE		Audit		UFARS	 Audit-	UFARS		Au	dit	UFA	RS	Audit-U	FARS
01 GENERAL FUND Total Revenue	\$	3,199,277	•	3,199,279	\$	(2)	06 BUILDING CONSTRUCTION FUND Total Revenue	\$		\$		\$	
Total Expenditures	Ф	3,199,277		3,195,279	Ф	(1)	Total Expenditures	3	-	.p	-	J.	-
Nonspendable:		3,103,322		3,103,521		(1)	Nonspendable:						
460 Nonspendable Fund Balance		42,969		42,969		-	460 Nonspendable Fund Balance		-		-		-
Restricted/Reserved:							Restricted/Reserved:						
403 Staff Development		-		-		-	407 Capital Projects Levy		-		-		-
405 Deferred Maintenance		-		-		-	409 Alternative Facility Program		-		-		-
407 Capital Projects Levy		-		-		-	413 Building Projects Funded by COP/LP Restricted:		-		-		-
408 Cooperative Programs 414 Operating Debt		-		-		-	464 Restricted Fund Balance						
416 Levy Reduction		_		_		-	Unassigned:		_		-		-
417 Taconite Building Maintenance		_		_		_	463 Unassigned Fund Balance		_		-		-
423 Certain Teacher Programs		-		-		-	3 3						
424 Operating Capital		-		-		-	07 DEBT SERVICE FUND	\$	-	\$	-	\$	-
426 \$ 25 Taconite		-		-		-	Total Revenue		-		-		-
427 Disabled Accessibility		-		-		-	Total Expenditures						
428 Learning and Development		-		-		-	Nonspendable:						
434 Area Learning Center 435 Contracted Alternative Programs		-		-		-	460 Nonspendable Fund Balance Restricted/Reserved:		-		-		-
 435 Contracted Alternative Programs 436 State Approved Alternative Program 		-		_		-	425 Bond Refunding				_		_
438 Gifted and Talented		_		_		_	451 QZAB and QSCB Payments		_		_		_
441 Basic Skills Programs		-		-		-	Restricted:						
445 Career Technical Programs		-		-		-	464 Restricted Fund Balance		-		-		-
449 Safe School Crime		-		-		-	Unassigned:						
450 Transition for Pre-Kindergarten		-		-		-	463 Unassigned Fund Balance		-		-		-
451 QZAB and QSCB Payments		-		-		-		_		_		_	
452 OPEB Liabilities not in Trust		-		-		-	08 TRUST FUND	\$	-	\$	-	\$	-
453 Unfunded Severance and Retirement Levy						_	Total Revenue Total Expenditures		-		-		-
Restricted:		-		-		-	Unassigned:						
464 Restricted Fund Balance		_		_		_	422 Unassigned Fund Balance (Net Position)		_		_		_
Committed:							122 Chassigned I and Balance (1 tot I conton)						
418 Committed for Separation		-		-		-	20 INTERNAL SERVICE FUND	\$	-	\$	-	\$	-
461 Committed		-		-		-	Total Revenue		-		-		-
Assigned:							Total Expenditures						
462 Assigned Fund Balance		-		-		-	Unassigned:						
Unassigned:		224.062		224.062			422 Unassigned Fund Balance (Net Position)		-		-		-
422 Unassigned Fund Balance		324,062		324,062		-	25 OPEB REVOCABLE TRUST	\$		\$		\$	
02 FOOD SERVICES FUND							Total Revenue	Ψ	_	Ψ	_	Ψ.	_
Total Revenue	\$	570	\$	570	\$	-	Total Expenditures						
Total Expenditures		1,640		1,640		-	Unassigned:						
Nonspendable:							422 Unassigned Fund Balance (Net Position)		-		-		-
460 Nonspendable Fund Balance		-		-		-		_		_		_	
Restricted/Reserved:							45 OPEB IRREVOCABLE TRUST	\$	-	\$	-	\$	-
452 OPEB Liabilities not Held in Trust		-		-		-	Total Revenue		-		-		-
Restricted: 464 Restricted Fund Balance		_		_		_	Total Expenditures Unassigned:						
Unassigned:							422 Unassigned Fund Balance (Net Position)		_		_		_
463 Unassigned Fund Balance		-		-		-	(((
•							47 OPEB DEBT SERVICE	\$	-	\$	-	\$	-
04 COMMUNITY SERVICE FUND							Total Revenue		-		-		-
Total Revenue	\$	-	\$	-	\$	-	Total Expenditures						
Total Expenditures		-		-		-	Nonspendable:						
Reserved:							460 Nonspendable Fund Balance		-		-		-
Nonspendable: 460 Nonspendable Fund Balance							Restricted: 425 Bond Refunding						
Restricted/Reserved:							464 Restricted Fund Balance						
426 \$ 25 Taconite				_		_	Unassigned:		_		_		_
431 Community Education		-		-		-	422 Unassigned Fund Balance						
432 ECFE		-		-		-	-						
444 School Readiness		-		-		-							
447 Adult Basic Education		-		-		-							
452 OPEB Liabilities not in Trust		-		-		-							
Restricted: 464 Restricted Fund Balance													
Unassigned:		-		-		-							
463 Unassigned Fund Balance		_		-		-							
~													



Expert advice. When you need it. sm

REPORT ON INTERNAL CONTROL OVER FINANCIAL REPORTING AND ON COMPLIANCE AND OTHER MATTERS BASED ON AN AUDIT OF FINANCIAL STATEMENTS PERFORMED IN ACCORDANCE WITH GOVERNMENT AUDITING STANDARDS

INDEPENDENT AUDITOR'S REPORT

To the Board of Directors Fraser Academy Minneapolis, Minnesota

We have audited, in accordance with the auditing standards generally accepted in the United States of America and the standards applicable to financial audits contained in *Government Auditing Standards*, issued by the Comptroller General of the United States, the financial statements of the governmental activities and each major fund of Fraser Academy, Minneapolis, Minnesota, as of and for the year ending June 30, 2013, which collectively comprise the Academy's basic financial statements and have issued our report thereon dated November 21, 2013.

Internal Control over Financial Reporting

In planning and performing our audit, we considered the Academy's internal control over financial reporting (internal control) to determine the audit procedures that are appropriate in the circumstances for the purpose of expressing our opinions on the financial statements, but not for the purpose of expressing an opinion on the effectiveness of the Academy's internal control. Accordingly, we do not express an opinion on the effectiveness of the Academy's internal control.

A deficiency in internal control exists when the design or operation of a control does not allow management or employees, in the normal course of performing their assigned functions, to prevent or detect and correct misstatements on a timely basis. A material weakness is a deficiency, or combination of deficiencies, in internal control such that there is a reasonable possibility that a material misstatement of the financial statements will not be prevented or detected and corrected on a timely basis. A significant deficiency is a deficiency, or a combination of deficiencies, in internal control that is less severe than a material weakness, yet important enough to merit attention by those charged with governance.

Our consideration of the internal control was for the limited purpose described in the first paragraph of this section and was not designed to identify all deficiencies in the internal control that might be material weaknesses or significant deficiencies, therefore, material weaknesses or significant deficiencies may exist that were not identified. Given these limitations, during our audit, we did not identify any deficiencies in internal control that we consider to be material weaknesses.



Compliance and Other Matters

As part of obtaining reasonable assurance about whether the Academy's financial statements are free of material misstatement, we performed tests of its compliance with certain provisions of laws, regulations, contracts and grant agreements, noncompliance with which could have a direct and material effect on the determination of financial statement amounts. However, providing an opinion on compliance with those provisions was not an objective of our audit and, accordingly, we do not express such an opinion. The results of our tests disclosed no instances of noncompliance or other matters that are required to be reported under *Government Auditing Standards*.

Purpose of this Report

The purpose of this report is solely to describe the scope of our testing of internal control and compliance and the result of that testing, and not to provide an opinion on the effectiveness of the Academy's internal control or on compliance. This report is an integral part of an audit performed in accordance with *Government Auditing Standards* in considering the Academy's internal control and compliance. Accordingly, this communication is not suitable for any other purpose.

KERN, DEWENTER, VIERE, LTD.

Kern DeWenter View Ltd

Bloomington, Minnesota November 21, 2013



Expert advice. When you need it.SM

REPORT ON LEGAL COMPLIANCE

INDEPENDENT AUDITOR'S REPORT

To the Board of Directors Fraser Academy Minneapolis, Minnesota

We have audited, in accordance with auditing standards generally accepted in the United States of America and the standards applicable to financial audits contained in *Government Auditing Standards*, issued by the Comptroller General of the United States, the financial statements of the governmental activities and each major fund of Fraser Academy, Minneapolis, Minnesota, as of and for the year ended June 30, 2013, which collectively comprise the Academy's basic financial statements and have issued our report thereon dated November 21, 2013.

The *Minnesota Legal Compliance Audit Guide for Political Subdivisions*, promulgated by the State Auditor pursuant to Minn. Stat. § 6.65, contains two categories of compliance to be tested in audits of charter schools: uniform financial accounting and reporting standards, and charter schools.

In connection with our audit, nothing came to our attention that caused us to believe that the District failed to comply with the provisions of the *Minnesota Legal Compliance Audit Guide for Political Subdivisions*. However, our audit was not directed primarily toward obtaining knowledge of such noncompliance. Accordingly, had we performed additional procedures, other matters may have come to our attention regarding the District's noncompliance with the above referenced provisions.

The purpose of this report is to describe the scope of our testing of compliance and the results of that testing, and not to provide an opinion on compliance. Accordingly, this communication is not suitable for any other purpose.

KERN, DEWENTER, VIERE, LTD.

Kern DeWenter View Ltd

Bloomington, Minnesota

November 21, 2013